

Plan out the app development process





Internal tools

Developer Console >

Apps Tools	Hello! Learn about what you can do in the Developer Console Where to start?			🗖 Leave Feedback
Revenue	Build your next app You already know the drill.	Starter pack Check what's inside yr Decs C E	our starter pack! copy Guide Design Guide	Discord for Developers Join Discord to follow product releases and discours new ideas. Currently, there are: > 250 members
	Build app			Go to Discord
	Your data overview (last 30 days)			
	③ App installations 0	 Revenue \$0 	① UsersO	 Best performing app -
				See more details
Ģ	Shortcuts			
LiveChat	Create shortcuts!			
B Discord Support				

Accounts docs >

_iveChat	Platform Docs	Getting Started	Authorization	🖳 Messaging	🗖 Agent App	📖 Chat Widget	🏟 Management	II. Reporting
• Authorization		Global Acco	ounts API (2	0.0)				
Search the doo	3							
unts	>	Download OpenAPI spe						
5	>	API used to manage Orj processes.	ganizations and Accou	nts for multiple prod	lucts. Also responsibl	e for authorization and	l authentication	
ions	>							
inizations	>							
ens	>	Accounts						
umentation Powe	rred by Redocly	Accounts						
		List accounts						GE
				· · · · · · · · · · · · · · · · · · ·	The		anna is serviced for	
		Accounts are listed by u listing accounts along v		a obtained from the	e access token. The	ccounts.roles==all	ro scope is required ic	Resp
		AUTHORIZATIONS: >	Personal Ac	cess Token or OAuth	2 Bearer Token			200
								200 Cor
		Responses						ар
		> 200 OK: Returns th	ne list of accounts.					
		> 401 Unauthorized	, missing, or invalid au	thorization.				
		> 403 Forbidden: In:	sufficient scope.					
		> 500 Server Error						

.

API docs >

nat	Platform Docs	Getting Started	Authorization	💐 Messaging	🗖 Agent App	💻 Chat Widget	🌣 Managem
e docs arted tion		LiveCha	t Platform	n Docs		Was this	page helpful? 샵 뒤
et		About Live	Chat Platform	ı			
ion		by more than 35,000 around LiveChat pro From the technical p you integrate any co dedicated to build a We've just scratched) countries. LiveChat LiveChat Platform is a directly into LiveCh lace of apps and ser nuch more for you to	Platform is an ecosy the open messaging at. From the busines vices.	ystem for developers t protocol . The Messag s point of view, we're a	hat grew ing APIs let a team
		Gere Bo	thins X	Using Read . Find o		sier if you know the ba ccepts - chat, thread, rc h API.	

Internal tools

LiveChat Design System >

App ideas >

|--|

•••

Introduction 🛛	3	CiveChat Platform	Product	is ▼ Developer Program ▼ Si	upport • Docu	umentation
Welcome to the LiveChat Design System - an open-source library of React components for building LiveChat products and applications. It was originally created to help our teams work faster together, but it can be easily adapted to create applications with the look and feel of LiveChat experience.	ns	- (?		App ideas		
We created this Design System with several goals in mind:		- 1	$\langle \cdot \rangle$	You have the		
 to document components, patterns, and design guidelines, all in one place, to ensure consistency in our code and design, to standardize the visual language and experience of LiveChat products and apps, 		U	-``````	we got the i		
 to provide guidance on correct usage of the patterns, to streamline our design and development. 			~ \U `	be tricky. Below you can find real app LiveChat customers		
How to use this?						
We recommend that while building a new app, you begin by following the system as closely as possible to suit LiveChat brand and experience.	1	А	pp Ideas			
Designers			CRM integrations			
Every component in LiveChat Design System includes a documentation, code, and working examples (you can play with the component examples and see what happens). By downloading the UI KIt (for Sketch) you have access to all of the components in addition to the code provided on the site.	ts			btions to explore when it comes to the CRN place and see if you can find some inspirat		
Get Sketch library						Start bu
Developers			Please hold on			
Our Design System was created for React development, and it's available in the npm registry. If you are not working with React then you can use our hosted styles.css file to get look and feel of LiveChat app in your vanilla JS project.	ct,					
Who can use this?						Start bu
LiveChat Design System is open for anyone who wants to use it! It's very much a living and evolving document — Check back often as we continue to iterate and evolve it.						
Generated with React Styleguidist			Chat Source Repo			
						Start bu
			Simplified tag edit	ting		

Design System

troductio

Components

Alerts

Banner

Promo

Toast

Card

Card

Badge Badge

Button

Tab

Tab

Switch

Switch Progress ProgressBar ProgressCircle FileUnloadProgre

Button ButtonGroup

ToastWrapp

Notification Syste

Colors

Themes

<u>stman workspace ></u>

				Postman						
Home	Workspaces ~ Reports	Explore		Q Search Postm	in 🂪	Marke Invite	ca 🤹 1	ວ" 🧕 🗌	Upgrade	~
🛱 LiveCh	at API	New Import	POST List Archives	× + •••			LiveChat	APIs	~	۲
6	+ =	000	[stable] Agent Ch	at API v3.4 / Chats	List Archives		🖺 Save 🗸	***	/	P
Collections	> [legacy] Agent Chat API v3	1.2 🗷 🕀								E
apis	> [legacy] Agent Chat API v3		POST ~	https://api.livechati	nc.com/{{api_ver	sion})/agent/action/list_	archives.	Ser	nd ~	Ļ
	 > [legacy] Configuration API > [legacy] Configuration API 		Params Auth He	aders (11) Body •	Pre-req. Tes	sts Settings			Cookies	$\langle \rangle$
invironments	> [legacy] Customer Chat AP		raw V JSON	×					Beautify	(i)
	> [legacy] Customer Chat AP	Pl v3.3 22 ⊕	1 [T	
fock Servers	> [legacy] Reports API v2 25		з ••••"е	ters":-{ vent_types":-{						:@:
~~	 > [legacy] Reports API v3.3 // > [stable] Agent Chat API v3. 		4 ···· 5 ····}	"values": ["messa	ge", "filled_	form"]				
Monitors	 Ustable) Agent Chat APTVS. Chats 	4 m 18/	6 ··} 7 }						1	
4) History	POST List Chats									
	POST List Threads									
	POST Get Chat									
	POST List Archives									
	POST Start Chat									
	POST Resume Chat									
	POST Deactivate Chat									
	POST Unfollow Chat									
	> 📄 Chat access									
	> 🗎 Chat users		Response						~	
	> 🗎 Events									
	> 🗎 Properties									
	> 📄 Thread tags									
	> 🗎 Customers				。(\$≪				
	> 🗎 Status				Å	Still.				
	> 🗎 Other				9	\$ 4 <u>.</u>				
	 [stable] Configuration API v [stable] Customer Chat API 				- L					
	 (stable) Partner Program Al 				Click Send	to get a response				
	> [stable] Reports API v3.4 #									
	> Authorization flows 24 @									
1) Q Fina	d and Replace 🗈 Console						19 Bootcam	p 🗈 Runner	1 Trash	• 0
										_

Training app r

Fetch the training repository from the **LiveChat GitHub** account >

 \mathbf{O}

□ lived

bor jump to	ests Issues Codespaces Marketplan		Y		₽ +• ♣•	
tag-master (Public)				⊙ Watch 6 - 양 Fork 1 - ☆	Star 0 👻	
) Issues 17 Pull requests () Actions	E Projects ① Security 🗠 Ins	ights Go to file Add file -	<> Code -	About		
arturfracala change files structure, packa	ge name	98e40d2 23 hours ago	🕑 7 commits	No description, website, or topics provided.		
public ap	oply UI changes		yesterday	C Readme		
src ch	nange files structure, package name		23 hours ago	☆ 0 stars ⊙ 6 watching		
gitignore tag	g master app		20 days ago	양 1 fork		
B README.md rei	move README preview		14 days ago			
] package-lock.json rei	move unused lib, code cleanup		14 days ago	Releases		
package.json ch	nange files structure, package name		23 hours ago	No releases published		
README.md				Packages No packages published Languages	_	
Tag Master				 JavaScript 98.2% HTML 1.8% 		
Tag Master allows you to create, view, a	and delete tags and canned response	s in an easy and predictable	way.			
App setup						
Before you start						



External tools Coding



<u>Swagger</u> tool will help you to **create a cohesive strucutre** for your application's code and give you a good **overview of the project**, so you can spot possible inconsistencies during the early planning stage.



The <u>Diagrams</u> app is a great tool to **plan out your app's architecture** and figure out the relations between different datasets you're using in your application.



Using an IDE can really **smooth out your work and increase your productivity**. We recommend the IDE by <u>JetBrains</u> the most, but you can select what suits your workflow the best!


To-do ist Lesson1

Download Visual Studio Code Install npm and node [Optional] Install Prettier extension Fetch the training repository



LiveChat APIs in practice





Training app r

Fetch the training repository from the **LiveChat GitHub** account >

 \mathbf{O}

□ lived

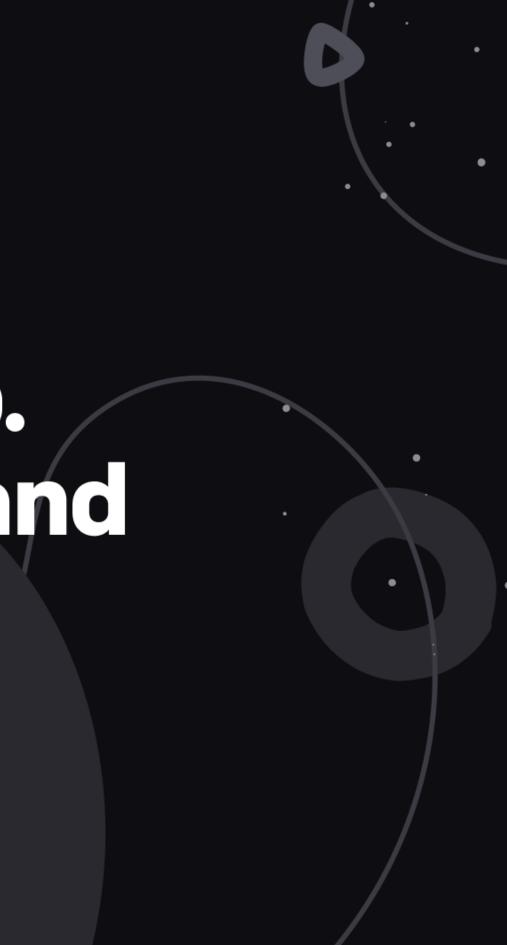
bor jump to	ests Issues Codespaces Marketplan		Y		₽ +• ♣•	
tag-master (Public)				⊙ Watch 6 ▾ 양 Fork 1 ▾ ☆	Star 0 👻	
) Issues 17 Pull requests () Actions	E Projects ① Security 🗠 Ins	ights Go to file Add file -	<> Code -	About		
arturfracala change files structure, packa	ge name	98e40d2 23 hours ago	🕑 7 commits	No description, website, or topics provided.		
public ap	oply UI changes		yesterday	C Readme		
src ch	nange files structure, package name		23 hours ago	☆ 0 stars ⊙ 6 watching		
gitignore tag	g master app		20 days ago	양 1 fork		
B README.md rei	move README preview		14 days ago			
] package-lock.json rei	move unused lib, code cleanup		14 days ago	Releases		
package.json ch	nange files structure, package name		23 hours ago	No releases published		
README.md				Packages No packages published Languages	_	
Tag Master				 JavaScript 98.2% HTML 1.8% 		
Tag Master allows you to create, view, a	and delete tags and canned response	s in an easy and predictable	way.			
App setup						
Before you start						





Deploy your app. Netlify, Firebase, and Heroku





Services used Lesson3






heroku





Excel at the app review





External tools Graphics



Both Figma software and Figma Community are awesome resources to help you polish your application's design and prepare marketing graphics.

Canva

<u>Canva</u> is a great design tool with a **catalogue of templates** you can use to create beautiful designs for your app's marketing pictures.

Open source illustrations

Using **open source illustrations** will significantly enhance your graphics look and feel. Make sure to check out websites like <u>Blush</u>, <u>unDraw</u>, <u>Freepik</u>, <u>Ouch</u>, <u>DrawKit</u>, Humaaans, and Absurd design to find something that suits you best.



External tools Copywriting



The Grammarly extension proves to be very useful for finding various stylistic, punctuation, and grammar mistakes for your application's copy.

Hemingway

The Hemingway Editor can help you to find hard to read sentences and simplify your text's construction. It also helps to clear up copy mistakes.

External tools Copywriting

OneLook Thesaurus

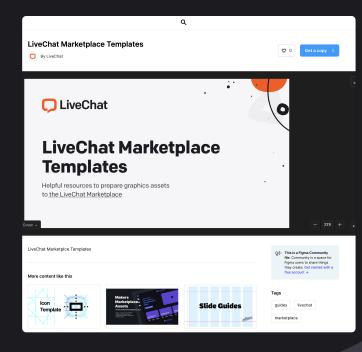
<u>OneLook Reverse Dictionary and Thesaurus</u> is a dictionary where you can easily **find multiple synonyms** to a phrase or idea you're struggling to find the right words for.



Ludwig is a contextual word and sentences search bar that allows you to verify whether the word you want to use is well matched with the context of your sentence.

Internal tools

- Marketplace templates >
- LiveChat Design System >
- UX and UI advice >
- App review copy guidelines >





Q Search

UNDATION

Typography

Design Tip:

PONENT

Button Group

Inline notifications

>

Buttons

Design Tips

During the review process we tend to see a few recurring issues. Please check if your app design doesn't include any of the mentioned mistakes.

Responsiveness

Remember that the solution you build for LiveChat should be responsive to the changes of the window size as much as that's possible in your particular case. Keep that in mind when coding and test your app on smaller screens before submitting it for review.

Sign in with LiveChat

Think of the Sign in with LiveChat button as a connector between what you've created and what LiveChat offers. It's necessary to merge those two solutions so that from the user's perspective they seem like a single produc

From the user's perspective, clicking this button is the first tare in the process of allowing for the chosen app to have access to their data. It's mandatory to add this step in your application as it makes the connection between LiveChat and your app intentional on the user's aide. This way we give the user more control over the data they want to share.

You can style this option in the same way you would style a typical Primary or Secondary button. However, if your app has a very specific style of its own, you can use the style of your application instead.

Styleguide created with

Design System

oduction

Alerts

Banne

Promo

ToastWrapp

Toast

Card

Notificatio

Badge Badge

Button

Tab

Tab Switch

Switch Progress ProgressBar

ProgressCircle FileUploadProgre

Button ButtonGro

Introduction

0

Welcome to the LiveChat Design System – an open-source library of React components for building LiveChat products and applications. It was originally created to help our teams work faster together, but it can be easily adapted to create application with the look and feel of LiveChat experience.

We created this Design System with several goals in mind:

- · to document components, patterns, and design guidelines, all in one place
- to ensure consistency in our code and design,
 to standardize the visual language and experience of LiveChat products and app
- to standardize the visual language and experience of Elveenal products and apps
 to provide guidance on correct usage of the patterns,
- to streamline our design and development.

How to use this?

We recommend that while building a new app, you begin by following the system as closely as possible to suit LiveChat brand and experience.

Designers

Every component in Live/Chat Design System includes a documentation, code, and working examples (you can play with the component examples and see what happens). By downloading the *UI Kit* (for Sketch) you have access to all of the component in addition to the code provided on the site.



Developers

Our Design System was created for React development, and it's available in the npm registry. If you are not working with React, then you can use our hosted styles.css file to get look and feel of LiveChat app in your vanilla JS project.

Who can use this?

LiveChat Design System is open for anyone who wants to use it! It's very much a living and evolving document — Check back often as we continue to iterate and evolve it.

Generated with React Styleguidist

💭 LiveChat

App review copy guidelines

This document is a guide for all developers who are currently writing a text copy for their application. Here, you will find details and tips on how to approach each of the app's sections to make the most out of f. The app descirption is like a first impression for a customer — doing your best will pay off.

